Introduction to United Nations Procurement

U.S. Commercial Service New York, New York

www.trade.gov/united-nations

Carmela.Mammas@trade.gov



U.S. Commercial Service


- * The U.S. Commercial Service is part of the International Trade Administration, an agency of the United States Department of Commerce
- * Trade specialists in over 100 U.S. cities and 70 countries worldwide

Our mission:

- To promote the export of goods & services from the United States, particularly by small and medium-sized businesses
- To represent U.S. business interests internationally
- To help U.S. businesses find qualified international buyers, distributors and agents



About the United Nations







The United Nations System



UN Principal Organs

General Assembly

Security Council

Economic and Social Council

Subsidiary Bodies

Main and other sessional committees. Disarmament Commission

Human Rights Council International Law Commission Standing committees and ad hoc bodies

Funds and Programmes

UNDP United Nations Development Programme

- UNCDF United Nations Capital Development Fund
- **UNV** United Nations Volunteers **UNEP**⁸ United Nations Environment
- Programme UNFPA United Nations Population Fund

UN-HABITAT® United Nations Human Settlements Programme

UNICEF United Nations Children's Fund WFP World Food Programme

(UN/FAO)

Research and Training **UNIDIR** United Nations Institute

for Disarmament Research **UNITAR** United Nations Institute for Training and Research

UNSSC United Nations System Staff College

UNU United Nations University

Other Entities

ITC International Trade Centre (UN/WTO)

UNCTAD 1,8 United Nations Conference on Trade and Development

UNHCR1 Office of the United Nations High Commissioner for Refugees

UNOPS United Nations Office for Protect Services

UNRWA¹ United Nations Reliaf and Works Agency for Palestine Refugees In the Near Fast

UN-Women 1 United Nations Entity for Gender Equality and the Empowerment of Women

Related Organizations

CTBTO Proparatory

Preparatory Commission for the Comprehensive Nuclear-Test-Ban Treaty Organization

IAEA1,3 International Atomic Energy Agency

ICC International Criminal Court

Law of the Sea

ISA International Seabed Authority ITLOS International Tribunal for the

OPCW3 Organisation for the Prohibition of Chamical Weapons

WTO 1,4 World Trade Organization

Subsidiary Organs

Counter-terrorism committees International Criminal Tribunal for Rwanda (ICTR)

Crime Prevention and

Narcotic Drugs

Population and

Development

Social Development

United Nations Forum

Status of Women

on Forests

Statistics

Science and Technology

for Development

Criminal Justice

International Criminal Tribunal for the former Yugoslavia (ICTY) Mechanism for International Criminal Tribunals (MICT) Military Staff Committee

Peacekeeping operations and political missions Sanctions committees (ad hoc)

Standing committees and ad hoc bodies

Advisory Subsidiary Body

HLPF High-level Political Forum Pegcebuilding Commission on sustainable development

Secretariat

International Court of Justice

Trusteeship Council

- 1 All members of the United Nations System Chief Executives Board for Coordination (CEB).
- 2 UN Office for Portnerships (UNOP) is the UN's focal point visrarvis the United Nations Foundation, Inc.
- 3 IAEA and OPCW report to the Security Council and the GA
- 4 WTO has no reporting abligation to the GA, but contributes on an ad hoc basis to GA and Economic and Social Council (BCOSOC) work on, inter alia, finance and development issues.
- 5 Specialized agencies are autonomous organizations whose work is appreciated through ECOSOC (intergovernmental level) and CEB (inter-secretariat level).
- 6 The Trusteeship Council suspended operation on 1 November 1994, as on 1 October 1994 Polou, the last United Nations Trust Territory, became independent. 7 International Centre for Settlement of Investment Disputes (ICSD) and Multilateral Investment Guarantee

Agency (MIGA) are not specialized agencies but are

part of the World Bank Group in accordance with Articles 57 and 63 of the Charter. 8 The secretariots of these organs are part of the UN

This Chart is a reflection of the functional organization of the United Nations System and for informational purposes only. It does not include all offices or cutties of the Butted Nations System.

Functional Regional Commissions Commissions⁸

ECA Economic Commission for Africa

ECE Economic Commission for Europe

ECLAC Economic Commission for Latin America and the Cartbboan

ESCAP Feonomic and Social Commission for Asia and the Portific

ESCWA Economic and Social Commission for Wastern Asia

Other Bodies

Committee for Development Policy Committee of Experts on Public Administration Committee on Non-Governmental Organizations

Permanent Forum on Indigenous Issues UNAIDS Joint United Nations Programme on HIV/AIDS

UNGEGN United Nations Group of Experts on Geographical Names

Research and Training

UNICRI United Nations Interregional Crime and Justice Research Institute UNRISD United Nations Research Institute

for Social Development

Specialized Agencies 1,5 FAO Food and Agriculture Organization of the United Nations

ICAO International Civil Aviation Organization IFAD International Fund for

Agricultural Development ILO International Labour Organization

IMF International Monetary Fund IMO International Marttime

Organization ITU International Telecommunication

UNESCO United Nations Educational, Scientific and Cultural Organization

UNIDO United Nations Industrial Development Organization UNWTO World Tourism Organization **UPU** Universal Postal Union

WHO World Health Organization

WIPO World Intellectual Property Organization

WMO World Mateorological Organization

World Bank Group 7

- IBRD International Bank for Reconstruction and Development
- **IDA** International Development Association
- IFC International Finance Corporation

Departments and Offices

EOSG Executive Office of the Secretary-General

DESA Department of Economic and Social

DFS Department of Field Support

DGACM Department for General Assembly and Conference Management

DM Department of Management **DPA** Department of Political Affairs **DPI** Department of Public Information **DPKO** Department of Peacekeeping Operations

DSS Department of Safety and Security OCHA Office for the Coordination of Humanitarian Affairs

OHCHR Office of the United Nations High Commissioner for Human Rights

OIOS Office of Internal Oversight

OLA Office of Legal Affairs

OSAA Office of the Special Advisor on Africa

PBSO Peacebuilding Support Office SRSG/CAAC Office of the Special Representative of the Secretary-General for Children and Armed Conflict

SRSG/SVC Office of the Special Representative of the Secretary-General on Sexual Violence in Conflict

UNISDR United Nations Office for Disaster Risk Reduction

UNODA United Nations Office for Disarmament Affairs

UNODC1 United Nations Office on Drugs and Crime

UNOG United Nations Office at Geneva

UN-OHRLLS Office of the High Representative for the Least Developed Countries, Landlocked Developing Countries and Small Island Developing

UNON United Nations Office at Natrobi

UNOP 2 United Nations Office for Partnerships

UNOV United Nations Office at Vienna

\$19.9 Billion Annual Procurement Market

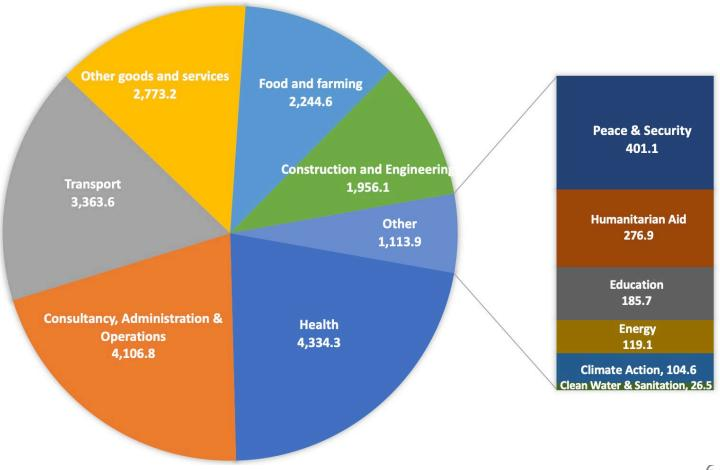
Figure 1. Total UN Procurement of Goods and Services (USD Millions),



2019 Annual Statistical Report on United Nations Procurement

Distribution of Procurement by Sector

FIGURE 2. DISTRIBUTION OF UN PROCUREMENT BY SECTOR (USD MILLIONS), 2019





Categories of Procurement: Key Goods

Rank	Good	Total	%
	Total	\$8.25 billion	41.45%
1	Pharmaceuticals incl. Contraceptives and Vaccines	\$3.23 billion	39.28%
2	Food and Beverage Products	\$2.07 billion	25.11%
3	Medical Equipment and Accessories and Supplies	\$740 million	8.98%
4	Fuels and Fuel Additives and Lubricants and Anticorrosive Materials	\$599 million	7.27%
5	Information Technology Broadcasting and Telecommunications	\$461 million	5.59%
6	Motor Vehicles and their Accessories and Components	\$411 million	4.98%
7	Office Equipment and Accessories and Supplies	\$210 million	2.55%
8	Laboratory and Measuring and Observing and Testing Equipment	\$190 million	2.30%
9	Apparel, Luggage, and Personal Care Items	\$176 million	2.13%
10	Structures and Building and Construction and Manufacturing Components and Supplies	\$148 million	1.80%

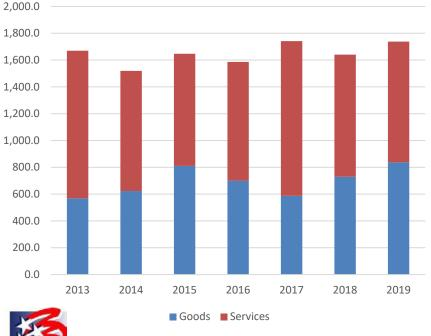
Categories of Procurement: Key Services

Rank	Service	Total	%
	Total	\$9.34 billion	46.96%
1	Transportation and Storage and Mail Services	\$2.65 billion	28.40%
2	Management and Business Professionals and Administrative Services	\$1.78 billion	19.08%
3	Building and Facility Construction and Maintenance Services	\$1.37 billion	14.67%
4	Engineering and Research and Technology Based Services	\$1.09 billion	11.63%
5	Travel and Food and Lodging and Entertainment Services	\$572 million	6.12%
6	Financial and Insurance Services	\$557 million	5.97%
7	Healthcare Services	\$350 million	3.75%
8	Public Order and Security and Safety Services	\$340 million	3.64%
9	Education and Training Services	\$330 million	3.54%
10	Editorial and Design and Graphic and Fine Art Services	\$298 million	3.19%

U.S. Supplier Data 2019

U.S. Procurement by Category

Goods and Services Distribution (USD millions)



22% 25% 21%

17%

Goods

- Management and Admin Services
- Engineering and Research Services
- Transportation, Storage, Mail Services
- Travel, Food and Lodging
- Building and Maintenance Services

Services

- Pharmaceuticals, Contraceptives, Vaccines
- IT and Communications Equipment
- Medical Equipment
- Office Equipment
- Motor Vehicles and Parts



15%

72%

Top 4 UN Procurers – 61%

 \$3.83 Billion Vaccines Pharmaceuticals Nutrition Medical Supplies & \$3.64 Billion \$2.51 Billion Air Transportation Services Fuels and lubricants Food Vehicles 	International	World Food	Secretariat - UN	UN Development
	Children's Fund	Programme	Procurement Division	Programme
	UNICEF	WFP	UN/PD	UNDP
 International Freight Land Ocean Freight Svcs Engineering & IT and 	 \$3.83 Billion Vaccines Pharmaceuticals Nutrition Medical Supplies & Equipment International Freight Water & Sanitation Bed Nets & Insecticides Construction 	\$3.64 Billion Food Commodities Wheat Rice Maize Logistics Land Ocean Air Goods & Svcs Fuel Office/Admin Equipment & Svcs	 \$2.51 Billion Air Transportation Services Fuels and lubricants Food Rations/Catering Svcs Engineering & Construction Related Svcs Freight Forwarding & Delivery Services IT and 	 \$2.08 Billion Laboratory & Medical Equipment Vehicles Voter Registration Kits IT and Communications Equipment Consulting Svcs Construction Services

Top 10 Procuring Agencies

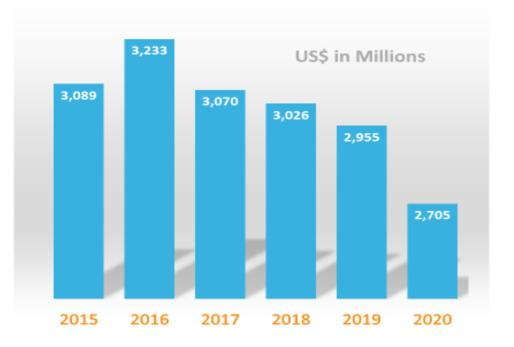
Rank	Agency	Total Spending
1	UNICEF	\$3.83 billion
2	World Food Programme (WFP)	\$3.64 billion
3	UN Secretariat	\$2.51 billion
4	UN Development Programme (UNDP)	\$2.08 billion
5	UN High Commissioner on Refugees (UNHCR)	\$1.14 billion
6	UN Office for Project Services (UNOPS)	\$1.10 billion
7	Pan American Health Organization (PAHO)	\$1.01 billion
8	International Organization for Migration (IOM)	\$960 million
9	World Health Organization (WHO)	\$893 million
10	UN Population Fund (UNFPA)	\$404 million



UN Procurement Division

In 2020, UNPD purchased USD 61.7 million dollars in the Pharma and Health Category

UN Secretariat Procurement Volume (2015-2020)





UN Procurement Division

MAJOR MEDICAL COMMODITIES PROCURED BY THE UN



VACCINES



OUTSOURCING OF MEDICAL PERSONNEL



AEROMEDICAL EVACUATION TEAMS



BLOOD PRODUCTS



DRUGS FOR MALARIA



DRUGS FOR SURGERY









MEDICAL EQUIPMENT







UNICEF

UNICEF procurement value for health-related supplies (2020)

UNICEF procured \$4.68 billion worth of goods and services in 2020 out of which \$3.23 billion was on goods.

The health-related commodity groups and most common items procured are listed below, including the percentage from total procurement value



\$1.413 billion (31.6%)

Vaccines/biologicals



Medical supplies and equipment

\$172.4 million (3.9%) Nutrition supplies

Source: https://www.unicef.org/supply/resources/annual-reports



\$143.5 million (3.2%)

Pharmaceuticals

\$103.8 million (2.3%) Cold chain equipment



\$36.0 million (0.8%) Bed nets.

COVID-19 non-immunization supplies

\$242.0 million*

In support of 139 countries shipped half a billion items of personal protective equipment and other nonimmunization supplies including:

200 million Medical masks

195.3 million Gloves

15 million N95 respirators

5.7 million Gowns

2.7 million Face shields

1.1 million Goggles

3.3 million Molecular diagnostics

16,795 Oxygen concentrators

*COVID-19 non-immunization supplies included in overall expenditure for medical supplies and equipment.



UNICEF Current and Expected Trends

Covid Devices and Supplies

- * Diagnostics, Oxygen Therapy, and Vaccines
- Digital Health Services for low resource settings



Evolution of UNDP health procurement

- * UNDP's procurement of medicines and other health products started in 2003 with the inception of the partnership with the Global Fund
- * In line with and making strong contribution to 2030 Agenda, UNDP's Strategic Plan, UNDP's HIV, Health and Development Strategy and 'leave no one behind' pledge
- * Building on successful experience and arrangements: increased country demand for support in accessing and delivering quality, affordable health products and strengthening their procurement and supply chain management capacities
- * Primary focus of this procurement volume = medicines and diagnostics for communicable diseases + lab and hospital equipment. Increasingly, UNDP is asked to also procure medicines, diagnostics and medical equipment for non-communicable diseases (NCDs)



UN Development Programme

- Solutions and support services capacity strengthening
- Always done in partnership with key UN partners UNICEF, UNFPA, UNOPS/Stop TB/GDF, WHO
- Presents unique and significant risks --> requires specialized, integrated end-toend support, and at the same time should be approached as being inseparable from capacity strengthening work to strengthen national systems and frameworks, in close collaboration with WHO and other partners
- Uniquely specialized: health products specialization + other technical (supply chain), policy aspects
- Integrated support (procurement and systems/capacities strengthening) generates economies of scale and best value



UN Development Programme

2020 - the year we fought a virus - opportunities



Managing the COVID-19 crisis, building forward better



\$200M

UNDP leveraged its \$18 Global Fund to Fight AIDS, Tuberculosis and Malaria partnership to:

\$188M IN DRUGS & PHARMACEUTICALS



Train nearly 280,000

HEALTH CARE WORKERS IN

5,300

COMMUNITY-BASED ORGANIZATIONS

received UNDP support to fight the pandemic and its "shadows", including gender-based violence, human rights abuses and racism and discrimination



Protect nearly 900.000



Support almost 1.2M



Support 56,900

PRIVATE SECTOR COMPANIES the majority small and

enterprises (smes)







from cash transfe

programmes



3M

got access to critical water and sanitation services.



788,000

As the UN's technical lead on its socio-economic response, UNDP worked with partners on critical analysis to help guide decision-making:



across 97 countries led by UNDP



119

prepared with UN partners



HALF Included from the WORLD BANK a THIRD from the IIMF



UN High Commissioner on Refugees (UNHCR)

Historical expenditure of Essential Medicines and Medical Supplies from January to December 2019:

* Medicines: USD 11,912,096

* Medical Supplies: USD 9,691,376



Is My Business a Fit for the UN?





General Requirements

- Company in business at least 3 years
- Has financial standing to honor a contract typically looking at revenues of some multiple of contract value
- * International capacity
- * Agree to the UN Supplier Code of Contact



How to Find Out More?





United Nations Global Marketplace



- Potential vendors may register with any of the 26 UN organizations using UNGM as their vendor database (=99% of the total UN procurement spent)
- UNGM provides and excellent springboard for vendors to introduce their products and services to many UN organizations, countries and regions

UNGM Homepage

Welcome to the UNGM



















Business Opportunities Tender Notices

Title			Hide advance criteria
Description		UN Organization	Type organization abbreviatio
Reference		Beneficiary Country/area	Type a country/area name
Published between	and	UNSPSC Codes	Select UNSPSC
Deadline between	and	Type	
		Not set Request for	r EOI Request for proposal
		Request for quotation	☐ Invitation to bid
		Request for pre-qualificat	tion Request for information
		Grant support-call for pro	oposal Pre-bid notice
Clear All			

Displaying results 1 to 15 of 45777

Title	Deadline	Published	UN organization	Type of notice	Reference	Beneficiary country
ITB-2017-099-I-TIP Services	11-Jul-2017 14:01 (GMT 1.00)	21-Jun-2017	WTO	Invitation to bid	Invitation To Bid to seek a company to provide a s	Switzerland
MAINTENANCE AND SERVICING OF AUXILLARY MACHINES AT THE UNON PUBLISHING SERVICES SECTION	06-Jul-2017 00:00 (GMT 0.00)	21-Jun-2017	UN Secretariat	Request for EOI	EOIUNON14008	Kenya
Thrid party monitoring services for Iraq Humanitarian Pooled Fund (IHPF)	05-Jul-2017 00:00 (GMT 0.00)	21-Jun-2017	UN Secretariat	Request for EOI	EOIUNOG14006	Iraq
PROVISION OF UNARMED SECURITY GUARD SERVICES	06-Jul-2017 00:00 (GMT 0.00)	21-Jun-2017	UN Secretariat	Request for EOI	EOIUNIOGBIS14005	Guinea- Bissau
Supply and Delivery of Plumbing and Drainage Materials to Various Mission Destinations.	05-Jul-2017 00:00 (GMT	21-Jun-2017	UN Secretariat	Request for EOI	EOIRPO14003	Congo, The Democratic Republic of



Current U.S. Opportunities

Title		Hide advance criteria
Description	UN Organization Type organization abbreviation	
Reference	Beneficiary Country/area Type a country/area name	
Published between	and UNSPSC Codes Select UNSPSC	
Deadline between	and \$1200000 - Immunomodulating drugs (remove)	
	Туре	
	Not set ☐ Request for EOI ☐ Request for proposal	
	Request for quotation Invitation to bid	
	■ Request for pre-qualification ■ Request for information	
	☐ Grant support-call for proposal ☐ Pre-bid notice	
Clear All		

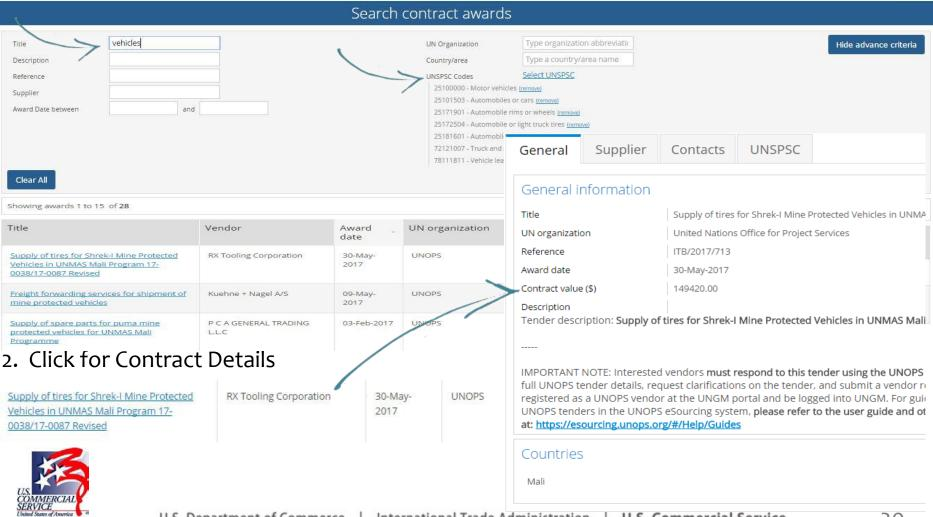
Displaying results 1 to 15 of 136

Title	Deadline	Published _	UN organization	Type of notice	Reference	Beneficiary country
Expression of interest for prequalification of companies to provide services for provision of work force management (Human and Financial Resource Management) for Communication Network and Community-ba	10-Jul-2017 14:00 (GMT 5.00)	18-Jun-2017	UNICEF	Request for EOI	EOI CBV	Pakistan
Pre-bid conference - Combined pharmaceuticals and medical devices	30-Jun-2017 23:59 (GMT 2.00)	16-Jun-2017	UNFPA	Pre-bid notice	UNFPA/DNK/ITB/17/017	Multiple destinations
UNICEF wishes to receive Proposals for Pneumococcal Vaccines for Delivery under the terms and conditions of the Advance Market Commitment	04-Jul-2017 12:00 (GMT 2.00)	06-Jun-2017	UNICEF	Request for proposal	RFP-DAN-2017-502488	Multiple destinations
Meningococcal W - Containing Conjugate Vaccine for Armenia, Nigeria and State of Palestine.	14-Jun-2017 16:00 (GMT	01-Jun-2017	UNICEF	Request for proposal	RFP-2017-502522	Multiple destinations



Contract Awards

Search with keywords and UNSPSCs



Registration Process on UNGM

3 registration levels

Level is determined by the monetary value of potential contracts

Basic registration



Level 1



Level 2







Common registration process

Some UN organizations require additional information

Certificate of Incorporation & References

Reference letters & Financial statements

Basic Registration

Contract Awards Up to \$40,000

- Basic vendor information (name, address, etc.)
- Acceptance of UN Supplier Code of Conduct
- Information on countries in which you do business
- * Classification of your goods and services (UNSPSC Codes):

```
A - Raw Materials, Chemicals, Paper, Fuel

B - Industrial Equipment & Tools

C - Components & Supplies

D - Construction, Transportation & Facility Equipment & Supplies

E - Medical, Laboratory & Test Equipment & Supplies & Pharmaceuticals

F - Food, Cleaning & Service Industry Equipment & Supplies

G - Business, Communication & Technology Equipment & Supplies

H - Defense, Security & Safety Equipment & Supplies

I - Personal, Domestic & Consumer Equipment & Supplies

J - Services
```



Level 1 Registration

Contract Value Less than \$500,000

- * The vendor has been in business for a minimum of 3 years
- Current certificate of incorporation or equivalent document verifying legal status/capacity
- Details and email addresses of at least 3 independent, non-affiliated references whom you have done business with
- * Names of owner(s) and principals (including parent company, subsidiaries/affiliates, CEO/Managing Director, and those with controlling interests, if applicable). The names of intermediaries, agents and/or consultants, (if any) used in relation to United Nations contracts or bids/proposals.



Level 2 Registration

Contract Value \$500,000 and Above

- Reference letters from three independent, nonaffiliated clients/companies, you have done business with
- * Financial documents including Income Statements and Balance Sheet (audited/certified financial statements or equivalent) for the last three years, to be submitted with auditors report



More Information

- * www.trade.gov/united-nations
- * www.UNGM.org



Questions?

Carmela Mammas
Director
U.S. Commercial Service New York

Carmela.Mammas@trade.gov www.trade.gov/new-york-new-york

